


Kaleidoscope Sensory Storytimes









Welcome, welcome everyone,
Now you're here lets have some fun.
First we'll clap our hands just so,
Then we'll bend and touch our toes.
Welcome, welcome everyone,
Now you're here let's have some fun!

Friend, friend 1-2-3,

ALL my friends are here with me.

Friend, friend 1-2-3,

All my friends are here with me.

You're my friend, you're my friend,

You're my friend, and you're my friend.

Friend, friend 1-2-3,

All my friends are here with me!!

Who Are You?

Your name's _____,

_____ is your name.

Your name's _____

It's always the same!



Gail Wellock

Library Information Assistant Fairfax County Public Library

Gail.Wellock@fairfaxcounty.gov



Renee Edwards

Early Literacy Services Manager Fairfax County Public Library

Renee.Edwards@fairfaxcounty.gov



Today, you will:

- Understand the importance of creating an environment that is welcoming to children with special needs.
- Learn the types of books, songs and movements that work well with special kids.
- Discover effective strategies when planning and presenting sensory storytimes.

Handouts

Kaleidoscope Sensory Storytimes



Presented by Gail Wellock and Renee Edwards







October 2016

Kaleidecope Sensory Storytimes Resources: Books and Props

Presenter: Gail Wellock, Fairfax County Public Library

Tried and True Books for Sensory Storytimes

Read Sing, Read to a Beat, Repeating Phrases

The Ants Go Marching by Dan Crisp

The ants are marching through the rain, but there is always something to distract Little Ant.

*Baby Ways by Nola Allen/Margaret Robson Kett

www.better-beginnings.com.au/books-more/baby-ways

Features photographs of babies between six and 12 months old, accompanied by simple text. Everyday activities are reflected, including holding and walking.

Brown bear, Brown Bear, What Do You See? by Bill Martin Jr.

Children see a variety of animals, each one a different color, and a teacher looking at them.

Freight Train by Donald Crews

Brief text and illustrations trace the journey of a colorful train as it goes through tunnels, by cities and over trestles.

From Head to Toe by Eric Carle

Encourages the reader to exercise by following the movements of various animals; presented in a question and answer format.

Hands Can by Cheryl Willis Hudson

Hands Can by Cheryl Willis Hudson
Photographs and simple, rhyming text present different things that hands can do, such as hold things, mix
things and wave goodbye.

Here are My Hands by Bill Martin

The owner of a human body celebrates it by pointing out various parts and mentioning their functions, from "hands for catching and throwing" to the "skin that bundles me in."

I Went Walking by Sue Williams

Twent waining by see williams Catchy stanzas frolic through Williams's simple, funny read-aloud picture book that tracks a crazy-haired boy's stroll through the countryside.

In the Small, Small Pond by Denise Fleming

Illustrations and rhyming text describe the activities of animals living in and near a small pond as spring progresses to autumn.

www.fairfaxcounty.gov/library



ty Public Library nment Center Pkwy. 1035





October 201

Kaleidecope Sensory Storytimes Resources: Movement

Presenter: Gail Wellock, Fairfax County Public Library

Songs, Finger Plays and Rhymes for Sensory Storytimes

Hello, Welcome and Name Songs

Name Song

____ is your name.

It's always the same!

Your name's ___

Your name's

Welcome Everyone

Welcome, welcome everyone.

Now we're here let's have some fun!
First we'll clap are hands just so,
(clap hands in a big circle)
Then we'll hend and touch our toes!

Welcome, welcome everyone, Now we are here let's have some fun

Come Along and Sing with Me

Sing with me, sing with me.
Come along and sing with me,
It's Kaleidoscope storytime.

Name your storytime – Infant & Toddler Connection, Adaptive, create something or use "our special." Use other actions – wiggle, nod, bend, clap, etc.

Friend, Friend, 1-2-3

Friend, friend, 1-2-3,

All my friends are here with me.

All my friend, 1-2-3,

All my friend, 1-2-3,

All my friends are here with me.

All my friends are here with me.

All my friends are here with me.!

Sign language: Count 1-2-3 with fingers; sweeping hand motion around everyone "all my friends;" hands on floor for 'are here," hands on chest for 'with me;" and hands palms up in friendly gesture toward each child for 'you're my friend, you're my friend,"

How do you do? Do, do, do, do, do, do, do! I'm just fine and I'm dancing too!

Use children's names or groups — "hello girls" or "hello everyone!" Stand to do a dance and sit or wiggle/dance in seat. This can also be song to body parts — Hello Toes, etc.





Tairfax County; Va. & m blication

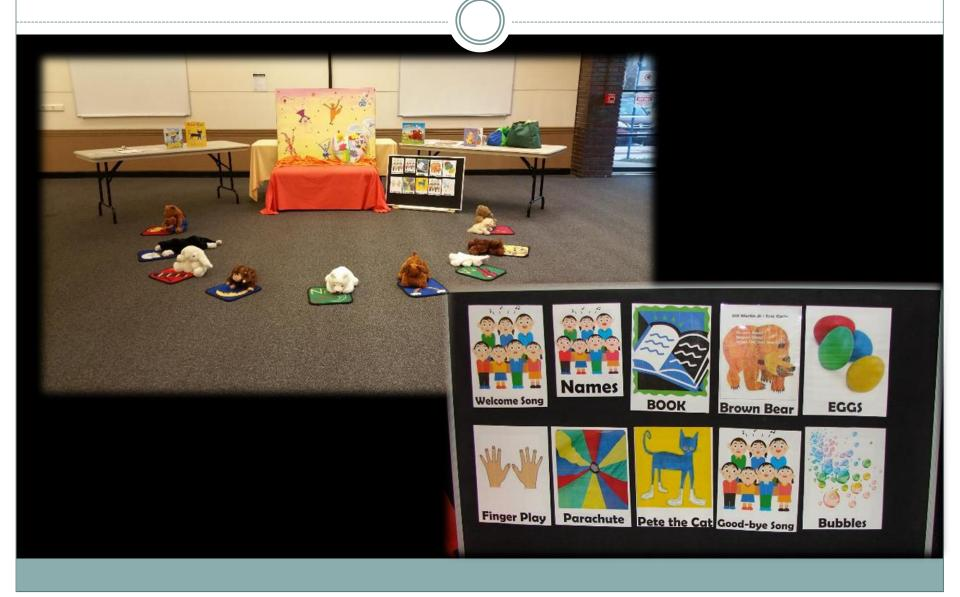


October 201

Why Are Sensory Storytimes Important?





Creating the Proper Environment





Types of Books That Work Well


- Read Sing, Read to a Beat
- Repeating Phrases
- Rhyming
- Felt Stories
- Big Books
- Board Books




























Buttons come and buttons go.


He kept on singing his song:


"My buttons, my buttons, my three groovy buttons.
My buttons, my buttons, my three groovy buttons."






































Felt Stories










Big Books








Board Books















Successful Read Alouds

Have a plan and adapt. Remember the child is at the center.



Songs and Chants That Work Well



Scarves and Egg Shakers



Strategies for Success



For more information, see page 4 of the Kaleidoscope Sensory Storytimes booklet.

Storytime Expectations for Everyone



Parents and caregivers will know what to expect, and everyone will feel comfortable.

Questions? Comments?

Evaluation

Please complete the evaluation at

tinyurl.com/th2017vla

Good-bye, good-bye, to you and you and you, Good-bye, good-bye, to you and you and you, It's a BIG good-bye, a small good-bye, A short good-bye, and a tall good-bye, Good-bye, good-bye, to you and you and you!